XVIth World Congress of Cardiology. Echocardiography & Allied Imaging Techniques





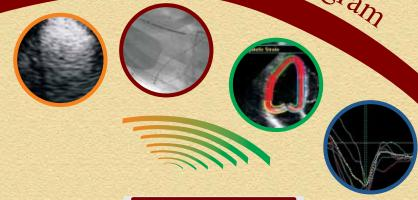




SEPTEMBER 30 - OCTOBER 2, 2011 HOTEL THE LEELA KEMPINSKI, GURGAON

> **Pre-Conference CME: September 29, 2011**

Final Scientific Program



Secretariat:

C-1/16, Ashok Vihar-II, Delhi – 110052, India T: +91-11-27419505, M: 9560188488, 9811013246 e-mail: worldcon2011@gmail.com; jrop2001@yahoo.com

WWW.WORLDCON2011.ORG

_		I _
_		_



Welcome

It gives us great pleasure to welcome you and present before you the scientific program for the XVIth World Congress of Cardiology, Echocardiography & Allied Imaging Techniques to be held at Hotel Leela Kempinski, Gurgaon, Delhi NCR from September 30-October 2, 2011 with pre-conference CME on September 29, 2011. The theme of the congress is "Blending cardiovascular imaging with clinical cardiology".

As you scan the program, you will notice that the stress has been to include lectures, symposia and workshops which will be of practical significance for all level of echocardiographers, family physicians, post graduates and young cardiologists. A wide range of subjects like heart failure, valvular diseases, cardio-diabetes, pulmonary hypertension, acute coronary syndrome, congenital heart disease, cardiomyopathy, prosthetic valve etc have been included. Each symposia covers both clinical cardiology and echocardiography. The orations will be very academically stimulating and will be delivered by stalwarts in the field of echo.

The nucleus of the conference is multiple case study sessions which again include both clinical cardiology and echocardiography. This will be a feature of every day meeting and covers wide range of topics. This is besides the three live workshops on 3-D TEE, Contrast echo and 3-D transthoracic echo. A healthy sign has been an overwhelming response from our young postgraduates. A large number of high quality cases were sent for Natesa G Pandian case study competition. As all of them could not be accommodated, hence a special case study session 'by and for our young cardiologists' was instituted, where our young participants will present cases. The special prize winning echo quiz by Dr. Manjuran is expected to be a big draw. We are confident that the pre- conference CME will be a great success where every participant will become fully conversant with the five topics to be discussed.

We are fortunate to have an outstanding international and national faculty. We are sure you will enjoy the flashes of expertise during their discourse and benefit with a good interaction with them.

Learning with fun, and without stress, is a great experience. You will have an experience of lifetime with the session on echo jeopardy (Kaun Banega Echo Krorepati) in which there will be a healthy, but fierce, Indo – USA competition. The moderators of this session are masters in this field. As such we feel that this congress will be a "temple of learning". The social evenings will help you to relax and unwind from the busy academic schedule.

We once again welcome you to this academic and social feast.

Navin C Nanda Satish K Parashar Rakesh Gupta R Alagesan Int'l President National President Secy. General President, IAE

R.J. Manjuran Scientific Chair Vice-President H.K. Chopra Chairman, Reception Committee R.R. Kasliwal Chairman, Steering Committee



Executive Committee of Indian Academy of Echocardiography

President

R. Alagesan

President Elect

R. J. Manjuran

Vice President

S. T. Yavagal

Hony. Secretary

Balvir Kalra

Joint Secretary Shantanu Sengupta

Shantana Sengupi

Treasurer

H.K.Chopra

Members

Permanent co-opted Members

C.M. Verma S. Shrivastava

Debika Chatterjee G. Vijayaraghavan

o. vijayaragilava

Satish C.Govind S.K. Parashar

Murlidhar S.Rao J.C. Mohan

M.Chenniappan P. Krishnamraju

Niteen Deshpande Rakesh Gupta

Sunita Maheshwari S.K. Kaushik

U.P. Singh A.V. Anjaneyulu

Vidyut Jain

JIAE Editor-in-Chief Rakesh Gupta

Editor

Sameer Shrivastava



Organising Committee











Sanjay Mittal Jt. Organizing Secretary



H.K. Chopra Chairman, Reception



Upendra Kaul Co-Chairman, Scientific



Sameer Shrivastava Jt. Organizing Secretary





H.S. Rissam Chairman, Reception



P. Krishnam Raju Anil Saxena Co-Chairman, Scientific Co-Chairman, Scientific



B. Kalra Jt. Organizing Secretary





R Alagesan President, IAE





Manish Bansal Jt. Organizing Secretary

	Chairperson	Co- Chairperson
Inauguration Committee	H S Rissam	Rakesh Gupta
Trade & Exhibition Committee	Rajat Mohan	Naresh Pamnani Jagdeep Chugh A B Ghosh
Audiovisual Committee	K K Kapur	T M Aggarwal Sharad Tandon Jolly Bansal
Hall Management Committee	H K Chopra	Debika Chatterjee Alpana Bhatnagar Hansa Govil



XVith World Congress of Cardiology, Echocardiography & Allied Imaging Techniques

Awards, Momentoes Committee	R M Chhabra	Subhash Gupta Arun Gogna S K Gupta
Accomodation, Transport Committee	Ashok Taneja	Anil Hans Parmod Jain
Medical Emergency Committee	Sanjay Mittal	Manish Bansal Vinayak Aggarwal
Press & Public Relationship Committee	K K Agarwal	M Wali Anil Gomber
Registration Committee	Sameer Shrivastava	a D D Golani Rakesh Sood Vinay Kumar P. K. Goyal
Publication Committee	Balvir Kalra	Vivek Tandon Abhijeet Chatterjee Vinod Nikhra
Security Committee	C P Roy	Parmod K Jain Atul Gupta
Entertainment Committee	Rajinder Singh	Vinod Mittal Ashish Saxena
Cultural & Hospitality Committee	Ashok Omar	Vanita Arora B L Jain Mukesh Mehra
Food Management Committee	Mohan Bhargava	S M Garg Bimit K Jain
Valedictory Function Committee	R B Mittal	V K Bindal R K Naranag
Ladies Entertainment Committee	Vatsala Parashar	Anita Saxena Vanita Chopra Mona Gupta
Advisors	Sandeep Juneja Manmohan Singh N N Khanna A K Gaur M K Gupta Vinod Vijan B B Channa	Ashok Garg Parveen Chandra Varesh Nagrath Mohit D Gupta U.P. Singh Sanjeev Aggarwal D K Gupta



International Faculty

Navin C. Nanda, USA

V. Maurizio Parato, Italy

Muhamed Saric, USA

R. Senior, UK

Wilson Mathias Junior, Brazil

Sunil Mankad, USA

Rekha Mankad, USA

Natesa Pandian, USA

Baren Chakraborty, Bangladesh

John Gorcsan III, USA

Alan Fraser, UK

Aasha Gopal, USA

Masood Ahmad, USA

Ioannis Vlasseros, Greece

Reema Chugh, USA

Zee Pin Ding, Singapore

Thor Edvardsen, Norway

T. Fikret Ilgenli, Turkey

Omer Iqbal, USA

Madhavi Kadiyala, USA

Artem Kalinin, Lativa

Kulliki Karu, Estonia

Elsadig Kazzam, UAE

Kee-Sik Kim, Korea

M Serdar Kucukoglu, Turkey

Vadim A Kuznetsov, Russia

T. Susan Laing, USA

Abdullah Majumder, Bangladesh

Bernhard Mumm, Germany

Adoracion M. Abad, Phillipines

Alexander Olivares Reyes, USA

Peter Rahko, USA

K. Hanumanth Reddy, USA

Aleksandr Rovner, USA

Debasish Roychoudhury, USA

Robert E Safford, USA

Rajat Sanyal, USA

Gyanendra Sharma, USA

Jae - Kwan Song, South Korea

Fabiola Sozzi, Italy

Hilda Peralta Rosado, Mexico

Nilda Espinola Zavaleta, Mexico

Igor Riecansky, Slovak Republic

Andres Jaussi, Switzerland

J Donald Voelker, Arkansas

Mary Ong - Go, Phillipines

Mani Vannan, USA

Vibhuti N. Singh, USA

Raul D Jara, Phillipines

Sandeep Gupta, UK

Jeane Mike Tsutsui, Brazil

Eduardo Guevara, Argentina

Jarosław D. Kasprzak, Poland

Ming C. Hsiung, China

Gultekin Karakus, Turkey

MingXing Xie, China



Calendar of Meetings & Events

Date	Time	Venue	Event
29 th Sept, 2011	6.00 pm	Mahogany	E.C. Meeting
30 th Sept, 2011	5.00 pm	Pearl Ballroom	Inaugural function
30 th Sept, 2011	6.15 pm	Maple Room	Annual General Body Meeting
1 st October,2011	8.00 pm	Pearl Ballroom	Cultural Program & Gala Dinner

Important Contact Numbers

Dr S.K. Parashar	09810146231
Dr. Rakesh Gupta	09811013246
Dr. H.K. Chopra	09811090204
Dr. R.R. Kasliwal	09971698148
Dr. Manish Bansal	09971991749

Official Congress & Event Manager Kyoni Destination Management

Raju Gandha 09810773147 Rajat Khurana 09560188488

Important information

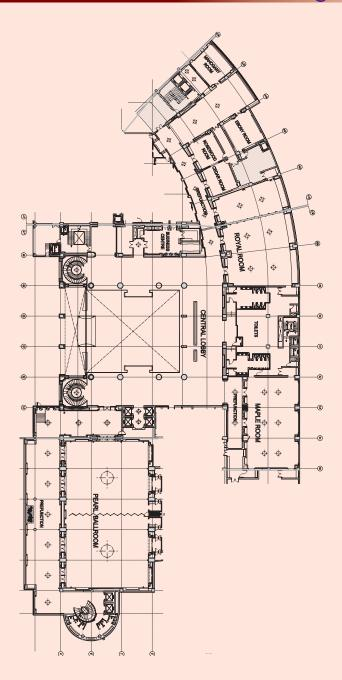
Venue

Hotel Leela Kempinski, Gurgaon. Delhi NCR

Key to location of halls

All the conference halls are located on the first floor. The Pearl Ballroom is the main convention hall. Pearl Ballroom 'A' is the front portion of the hall and 'B' is the rear portion close to the entrance. Other halls are as shown in the map.







Registration Desk at venue

Opening hours

28 th September	2.00 pm - 8.00 pm
29 th September	7.30 am - 6.00 pm
30 th September	7.00 am - 6.00 pm
1 st October	8.00 am - 5 .00 pm
2 nd October	9.00 am - 2.00 pm

Spot Registration

There will be no spot registration. In case of vacancy only cash will be accepted

Delegate bag will be issued subject to availability

Badge Information

Please display your identification badge at all times during the meeting. Admission to the Scientific Sessions and Exhibition Halls is strictly restricted to persons displaying badges.

Language

The official language of the conference is English. No translation shall be available.

Lunch & Beverage Service

Lunch / Beverages will be served in the areas adjoining the Pearl Ballroom.

Faculty Hospitality Lounge

Situated in the lounge between Mahogany and Ebony board rooms.

Preview Room (Speakers Service Center)

It is situated in Ebony board room and the entrance is through the faculty hospitality lounge. This room will be available from 7.30 am till 5.00 pm daily from 29th September to 1st October, 2011 and from 7.30 am till 3.00 pm on 2nd October. Please deposit your presentation material at least 4 hours prior to the session and previous evening for next day's session. All modern audio- visual facilities will be available.

Scientific Exhibition

Latest equipment and products in the field of cardiovascular medicine will be on display by exhibitors in pre-function area adjacent to Pearl Ballroom and terrace. The opening hours shall be from 9.00 am to 6.00 pm daily on main conference days.



Medical Care

In case of any emergency, please contact the hospitality desk or Dr's R. R. Kasliwal / Manish Bansal.

Messages

A message center is available in the registration area.

Travel Desk

For any sight seeing, please contact the Official Congress and Event Manager who will assist you for your travel needs.

Food Coupons

You are advised to carry the appropriate food coupons for presentation at the catering area to avoid embarrassment.

No Smoking

The participants are requested to refrain from smoking in the conference and exhibition premises.

Cell Phones

To avoid undue interference in the scientific deliberations and causing disturbance to fellow delegates, please tune them to silent mode.

Liability / Insurance

The organizing committee shall not be held responsible for personal accidents, losses or damage to private property of registered delegates or accompanying persons. Participants are requested to make their own arrangements in respect to travel and health insurance.

Transmission of Scientific Deliberations

During sessions in Pearl Ballroom only, in case of overcrowding, arrangements for excellent transmission to other halls have been made. Please cooperate with the organizers in this regard.

Your Address During The Conference

Hotel THE LEELA Kempinski, Ambience Island, National Highway -8, Gurgaon 122002, Delhi NCR Phone: +91 124 4771234, Fax: +91 124 4771235

Guide to the program dates

29th Sept. 30th Sept. 1st Oct. 2nd Oct. 2011 2011 2011



Pre-Conference CME Thursday, 29th September, 2011 9 am – 5.30 pm

7.30 am – 8.30 am 8.30 am – 8.35 am Registration & allocation of batches Welcome : S.K. Parashar 8.35 am – 8.40 am 8.40 am – 8.45 am Welcome : Rakesh Gupta Welcome & orientation of course: R.J. Manjuran

Each session of 75 minutes

Maple Room 1	Acuson SC 2000 (Siemens Ltd.) Right heart functions (From basics to newer methods): J.C. Mohan, A.V. Anjaneyulu, S.K. Parashar, R.J. Manjuran, V Jacob Jose (RV anatomy, echo views, echo assessment of RV function, prognostic impact of RV function)
Board Room Lounge	MYLAB 60 (Esaote India – NS Ltd.) Carotid Doppler: How do i assess and interpret in my daily practice.: Technical tips C.V. Vanjani, P.K. Ghosh, Sameer Shrivastava, Sanjay Mittal, Rakesh Gupta (Anatomy of the vessel, views of ultrasound scanning, normal & abnormal Doppler hemodynamics, how to measure IMT)
Maple Room 2	Alpha- 6. Trivitron (I) Ltd Valvular stenosis: Assessment, limitations and their solution S.K. Parashar, R.R. Kasliwal, Shantanu Sengupta, M. Chenniappan, C.K. Ponde (Anatomy of the valves, 2-D findings of stenotic lesions, quantitation of lesion, limitations)
Royal Room 2	Vivid E 9. Wipro GE Healthcare Pvt Ltd. How do I assess and report ventricular dyssynchrony in my lab. Rakesh Gupta, Satish Govind, Nitin Burkule, S Shanmugasundaram, Manish Bansal (What is ventricular dyssynchrony, what are the types of dyssynchrony, in whom, when & why do we assess it, various echo methods to assess it)
Royal Room 1	I-33 x-Matrix by Philips Electronics (I) Ltd. Live 3-D Echo: Protocol for acquisition. How to slice and get full information R.Alagesan, K.K. Kapur, Rahul Malhotra, V. Amuthan, Aasha Gopal (USA)



Details of Workshop Hall Wise

9.00 am -10.15 am		
Maple Room 1.	V.Jacob Jose	Batch 1
Board Room Lounge	Rakesh Gupta	Batch 2
Maple Room 2	S.K. Parashar	Batch 3
Royal Room 2	Manish Bansal	Batch 4
Royal Room 1	R. Alagesan	Batch 5
10.15 am – 10.30 am	Rapid fire coffee break	
10.30 am – 11.45 am		
Maple Room 1.	A.V. Anjaneyulu	Batch 5
Board Room Lounge	P.K. Ghosh	Batch 1
Maple Room 2	Shantanu Sengupta	Batch 2
Royal Room 2	Satish C. Govind	Batch 3
Royal Room 1	V. Amuthan	Batch 4
12.00 pm – 1.15 pm		
Maple Room 1	R.J. Manjuran	Batch 4
Board Room Lounge	C.V. Vanjani	Batch 5
Maple Room 2	C.K. Ponde	Batch 1
Royal Room 2	Nitin Burkule	Batch 2
Royal Room 1	Aasha Gopal	Batch 3
itoyai itooni i	rusiu Gopur	Duten 5
1.15 pm – 2.00 pm	Working Lunch	
2.00 pm – 3.15 pm		
Maple Room 1	S.K. Parashar	Batch 3
Board Room Lounge	Sameer Shrivastava	Batch 4
Maple Room 2	R.R. Kasliwal	Batch 5
Royal Room 2	S.Shanmugasundaram	Batch 1
Royal Room 1	Rahul Malhotra	Batch 2
3.20 pm –3.40 pm	Coffee Break	
3.45 pm - 5.00 pm		
Maple Room 1	V. Jacob Jose	Batch 2
Board Room Lounge	Sanjay Mittal	Batch 3
Maple Room 2	M. Chenniappan	Batch 4
Royal Room 2	Rakesh Gupta	Batch 5
Royal Room 1	K.K. Kapur	Batch 1



Royal Room

 $5.15\ pm-5.45\ pm$

Special Evening Session:
Myocardial contrast echo
Setting up a lab & instrument, how to
do & practical tips
V. Jacob Jose (India), M. Chenniappan

Chairpersons

(India)

Speaker

Audience interaction

Navin C Nanda (USA)

20 mins. 10 mins.

Mahogany Board Room

 $6.00 \ pm-onwards$ **Executive Committee Meeting**

add Philips



Friday, 30th September, 2011

7.00 am onwards Registration opens

PEARL BALLROOM

8.00 am Welcome: S.K. Parashar,

Congress President

8.05 am Welcome & Announcements

Rakesh Gupta, Secy. General

8.10 am Welcome: Navin C Nanda,

International President

8.15 am Welcome: R. Alagesan,

President IAE

8.20 am Introduction to scientific program:

R.J. Manjuran, Scientific Chair

8.30 am-8.50 am **IAE Annual Lecture**

Role of echo in pediatric ICU

Chairpersons R.J. Manjuran (India),

Jagdish Hiremath (India)

Speaker Savitri Shrivastava (India) 18 mins.

9.00 am-10.45 am **Symposium**

Newer applications of echocardiography

Chairpersons

Hanumanth Reddy (USA), Vinod Vijan (India), Yogesh Verma (India),

Simmi Manocha (India)

Speakers

Contrast echocardiography: Which patients will benefit most and how to select them. Illustrative examples

Navin C. Nanda (USA) 16 mins.

Mitral valve prolapse & chordal rupture: Evaluation by M-mode,

2- D and 3-D echo-What are the pitfalls

Sunil Mankad (USA) 16 mins.

2-D / 3-D echocardiography of the aortic root / valve for clinical decision making

Mani Vannan (USA) 16 mins



Myocardial contrast echocardiography- Present & future.
 Roxy Senior (UK)
 16 mins

Update on applications of echo for CRT John Gorcsan 111(USA)

16 mins

Percutaneous aortic valve replacement: Indian perspective
 Purshotam Lal (India)
 15 mins

Panel discussion & questions from the audience

10 mins

10.45 am - 11.00 am Coffee & Visit Exhibits

11.00 am-12.10 am Natesa G Pandian Case (7+3 mins)

Study Competition

Chairpersons G.Vijayaraghavan (India), Maya Ballal

(India), Rajinder Singh (India)

 ${\bf 1.} \quad Right \ ventricular \ apical \ thrombus \ in \ a \ patient \ with \ healed \\ anterior \ wall \ in farction$

Rajesh Rajan, Kerala Institute of Medical Sciences, Trivandrum

 Absent pulmonary valve syndrome: Prenatal cardiac ultrasound diagnosis with autopsy correlation
 Saji Philip, Mohan Verghese, Krishna Manohar, Kottureth Mamman Cherian, Dr. K.M. Cherian Heart Foundation, Parumala Frontier Life Line Hospital, Chennai

3. 2D/3D echocardiography assisted successful intervention for coronary cameral fistula

R.Aravazhi, V.Amuthan, R.A.Janarthanan, B.R.J.Kannan, S.Balasubramanian, S. Naina Mohamed, N.Ganesan, G.S. Sivakumar, S.R. Veeramani, P. Ashok Kumar, R.Sampath Kumar, R.R. Saravanan, A. Jegadeeswari. Madurai Medical College, Madurai

4. An uncommon mediastinal mass: A diagnostic & therapeutic

Nagaraja Moorthy, Sanjay Gandhi Post Graduate Institute of Medical Sciences, Lucknow

- An interesting case of cardiac murmur Jesu Krupa. DDMM Heart Institute. Nadiad
- 6. A case of myocardial infarction with left atrial mass Nipun Mahajan, Care Hospital, Hyderabad
- Unusual presentation of aortic run off Makarand R. Naik, K. Raghu, Anuj Kapadia, P. Krishnamraju, G. Ramasubrahmanyam. Care Hospitals, Hyderabad



12.15 pm – 1.15 pm Workshop: Live 3-D TEE Philips Electronics (I) Ltd

Technical & Logistic support Medanta Medicity, Gurgaon

Chairpersons Navin C. Nanda, Bernhard Mumm

Moderators Muhamed Saric (USA), Natesa G. Pandian (USA)

Hands on Jaroslaw Kasprzak (Poland),

R. Alagesan (India)

1.15 pm-2.15 pm Lunch / Visit Exhibits

2.15 pm-4.15 pm Parallel Sessions in Five Halls

PEARL BALLROOM: A

Symposium: Valvular heart disease: Aortic valve

Moderator S.K. Parashar (India)

Speakers

- Introduction of the symposium and a case demonstration S.K. Parashar 5 mins
- Bicuspid aortic valve: New insights.
 Adarsh Kumar (India)
- Does exercise echo help in selecting surgical candidates
 Issam Mikati (USA)
 16 mins
- Impact of ventriculo arterial coupling and pressure recovery in evaluation of aortic stenosis.
 Sunil Mankad (USA)
 16 mins
- Current thinking in management of asymptomatic severe AS S.T. Yavagal (India)
 16 mins
- Current thinking in management of asmptomatic severe AR
 S. Shanmugasundaram (India)
 16 mins
- Case studies in aortic valve disease
 V. Amuthan (India)
 P. Krishnam Raju (India)

Audience Interaction 20 mins

16 mins



5 mins.

PEARL BALLROOM: B

Symposium: Pulmonary Arterial Hypertension

Moderator	J.C. Mohan (India)
Speakers	
• Opening	remarks and case presentation

J.C. Mohan

Epidemiology of pulmonary hypertension K. Raghu (India) 16 mins

Etiology and pathogenesis of pulmonary hypertension Vidyut Jain (India) 16 mins

Diagnostic evaluation of PAH: Are there pitfalls in non-invasive evaluation? Robert Safford (USA) 16 mins

Acute pulmonary thromboembolism: Role of echo Jacob Jose (India) 16 mins

Prognostic markers in pulmonary hypertension George Koshy (India) 16 mins

Evaluating therapy in pulmonary hypertension Debashish Roychoudhury (USA) 16 mins

Audience Interaction 15 mins

ROYAL ROOM:1

Symposium : Cardio-Diabetes

R.R. Kasliwal, H.K. Chopra (India) Moderators

Speakers

Introduction to the symposium R.R. Kasliwal & H.K. Chopra 5 mins.

Early detection of atherosclerosis in diabetesshould we really wait for development of ischemia? R.R. Kasliwal (India) 17 mins

Subclinical myocardial dysfunction -Can we delay progression to heart failure? Alan Fraser (UK) 17 mins



•	Detecting myocardial ischemia in diabetics - Is stress testing reliable or do we need other techniq Satish Govind (India)	ues? 17 mins
•	Optimizing sustained glycemic control: How and what is the best time to act? Ambrish Mithal (India)	17 mins
•	Diabetic dyslipidemia – Challenges & solutions H.K. Chopra (India)	17 mins
•	Vitamin D: An emerging risk factor in cardio-metabolic syndrome. A.K. Pancholia (India)	17 mins
Panel Dis	scussion	15 mins

MAPLE ROOM

Symposium: Pediatric Interventions: What will I assess by surface echo, when and how will I intervene in?

Balu Vaidyanathan (India) Moderator

Speal

Speakers		
•	Introduction to the symposium Balu Vaidyanathan	3 min
•	Small & large ASD : Problems of closure & solution Nageswara Rao (India)	17 mins
•	Closing ASD with moderate to severe pulmonary hypertension without cardiac catheterization Mary Ong-Go (Phillipines)	17 mins
•	VSD closure : For whom and when? Balu Vaidyanathan (India)	17 mins
•	Large PDA: Assessment, tips and tricks for interventional management. Snehal Kulkarni (India)	17 mins
•	Coarctation of aorta: Balloon / Stenting. Vikas Kohli (India)	17 mins
•	Role of 3D echo in planning and executing interventions for congenital heart disease. K. Siva Kumar (India)	17 mins
Audience	Interaction	15 mins



ROYAL ROOM -2

Free Paper Session (7 + 3 mins)

Chairperson Rajeev Gupta (India), Ashok Garg (India),

Ashish Saxena (India), Harendra Kumar (India),

S.P. Byotra (India)

 Profile of modifiable and non modifiable risk factors of coronary artery disease among 200 doctors of MM university
 Varun Goel, S.B. Siwach, B.K. Agrawal, Tejinder Talwar, Imran Khan. Maharashtra Markandeshwar Institute of Medical research, Ambala

- 2. Infective endocarditis in FILIPINO. A six year review (2004- 2009) Angelo Dave C Javier
- 3. Electrocardiogram can be useful in the differential diagnosis of pulmonary hypertension

Luknar Milan, Eva Goncalvesova, Peter Lesny, National Institute for Heart Diseases NUSCH (Institution)-Bratislava, Slovak Republic

 Is it possible to automate M-mode echocardiographic measurements for enhanced image analysis: A potential for local application (The automatic study)

Jose Donato Magno, Nelson Abelardo, Felix Eduardo Punzalan, Lynzzle Baldelomar, Lester Nacu, Charlene Reyes Section of Cardiology, Philippine General Hospital. Department of Computer Science College. Manila

- Transcatheter closure of patent ductus arteriosus: Mid term results Vijayalakshmi Balekundri, Chitra Narasimhan, Sachin Yalagudri Sri Jayadeva Institute of Cardiology, Bangalore
- Echocardiography in HIV patients
 Manish Bavallya, Ritesh Vekariya, Mehu Patel
 C.U. Shah Medical College, Surendranagar
- 7. Diameter and shape of coronary sinus in the differential diagnosis of narrow QRS complex short RP tachycardia
 E Babu, Raja Selvaraj, A Ajith, P Gobu, Santosh Satheesh,
 J Balachander
 Jawaharlal Institute of Postgraduate Medicine, Pondicherry
- 8. Contrast echocardiography in routine clinical practice Jesu Krupa Spurgen, Mahpaekar Mashhadi, Sanjeeth Peter, Dorothy Lall DDMM Heart Institute, Mission Road, Nadiad
- 2 years follow up after balloon valvuloplasty of aortic stenosis in elderly

Oled Calenci, Eugina Calenci, Alexandru Caraus. *Institute of Cardiology, Republic of Molodova, Groupe hospitalier du Havre, France*



10. Normal values of echocardiographic measurements in Indians NVBK Sai, K Raghu, P Krishnam Raju Care Hospital, Hyderabad

11. To study the cardiac anomalies associated with dextrocardia by echocardiography

Rajat Arora, Sameer Ambar, Ravikant Patil, Prabhu Halkati, Suresh Patted, S.T. Yavagal KLES Heart Foundation, Belgaum, India

MAHOGANY, EBONY BOARD ROOM

2.15 pm - 4.15 pm IAE Accreditation Test

Moderator Rakesh Gupta

4.15 pm-4.45 pm Coffee & Visit Exhibits

5.00 pm - 6.00 pm Inaugural Function

Pearl Ball Room

6.15 pm onwards General Body Meeting

Maple Room



Easy 4D - for the clinical routine Quantitative Echo

Advancement in 2D Image Quality

4D Single Beat Imaging 4D LV Mass and 4D Strain Single Crystal &

Matrix Array Technology



Saturday, 1st October, 2011

7.30 am-8.30 am Pearl Ballroom-A

Special breakfast session

Discuss your difficult undiagnosed case

with experts

Moderator Vivek Tandon (India)

Experts Sunil Mankad (USA), Navin C. Nanda

(USA), P.Krishnam Raju (India), I.B. Vijayalakshmi (India)

Parallel Sessions In Four Halls

8.30 am-10.30 am Pearl Ballroom-A

8.30 am-9.10 am Echo based hot clinical cardiology rounds

Chairpersons Robert Safford (USA), Murlidhar S Rao

(India), M.K. Das (India)

Presenters Sandeep Gupta (UK)

Rakesh Gupta (India)

9.15 am-9.30 am Special lecture

Guidelines for grading LV diastolic

function by echo: Do they actually work?

SpeakerPeter Rahko (USA)15 mins

Questions from the audience 5 mins

9.35 am – 10.30 am **Symposium**

Advanced applications of Live 3-D Echo

Chairpersons Ming Hsuing (Taiwan), Gultekin Karakus

(Turkey)

Speakers

• Current status of 2-D & 3-D echo assessment of RV function Aasha Gopal (USA) 15 mins

 Mitral valve anatomy and pathoanatomy: Insights from 3-D TEE

Muhamed Saric (USA) 15 mins

 Advanced quantification in echo: 2-D, 3-D Speckle Tracking Bernhard Mumm (Germany)
 15 mins

Questions from the audience 10 mins



8.30 am-10.30 am Pearl Ballroom-B

8.30 am-8.50 am Paradoxical Doppler signals

(Case based presentation)

Chairpersons Jean Tsutsui (Brazil), C.B. Patil (India),

Subhash Gupta (India)

Speaker Andres Jaussi (Switzerland) 18 mins

Questions from the audience 5 mins

8.55 am-9.30 am Will you make the same mistakes as I did:

An interactive case study session

Presenter Natesa G Pandian (USA) 35 mins

9.30 am-10.30 am Adventures in Research

How to develop philosophy, choose a question, design a study, analyze the data

& interpret the results

Chairpersons Kee-Sik Kim (Korea), S.T. Yavagal (India),

Vivek Gupta (India)

Presiding Natesa G Pandian (USA)

Panelists John Gorcsan III (USA), Aasha Gopal(USA)

Roxy Senior (UK), Satish C. Govind (India)

8.30 am-10.30 am Maple room

8.30 am-9.30 am Rapid fire interesting (7+ 2 mins.)

case studies

(Indian Faculty)

Chairpersons Debika Chatterjee (India), Sandeep Juneja

(India), B.S. Cheema (India),

T.M. Aggarwal (India)

Presenters • U.P. Singh

Shantanu Sengupta

• Balvir Kalra

Neelkanth Karandikar

P.K. Ghosh

Vinod Vijan



9.30 am - 10.30 am **Symposium**

Not to miss special lectures

Chairpersons A.K. Sood (India), J.P.S. Sawhney (India)

Speakers

Prognostic value of myocardial perfusion echocardiography-Is it entering a new era?

Wilson Mathias Jr (Brazil)

17 mins

Overview of women & heart disease

Rekha Mankad (USA)

17 mins

Echo in the management of pregnancy with heart disease Reema Chugh (USA) 17 mins

Questions from the audience

10 mins

8.30 am - 10.30 am **Royal Room**

Chairpersons K.K. Aggarwal (India), Ganpat Devpura

(India), Susan Laing (USA)

8.30 am - 9.00 am Me, my echo machine and my echo

laboratory in an individual centre How to choose an echo machine, how to set up my lab, archiving, digitized lab,

how to maintain my machine

Presiding P. Krishnam Raju (India)

Panelists Navin C Nanda (USA), M Serdar

Kucukoglu (Turkey), Sharad Tandon (India)

Audience interaction 10 mins.

9.00 am - 9.25 am Rapid fire interesting (5+1 mins.)

case studies – TEE

Presenters Navin C Nanda (USA)

R. Alagesan (India) B.K. Mahala (India) P.K. Ghosh (India)

9.30 am - 10.35 am Symposium: Special Echo Salsa Session

Masood Ahmad (USA), S.K. Kaushik Chairpersons

(India)

Speakers:

Targeted ultrasound releasable drug loaded agents for

cardiovascular therapeutics

Susan Laing (USA) 15 mins



Evaluation of coronary flow reserve by echo

Jeane Tsutsui (Brazil) 15 mins

How to predict malignant arrhythmias by strain

echocardiography
Thor Edvardsen (Norway)

15 mins

• Loefflers endocarditis: Echo & speckle tracking

Aleksandr Rovner (USA)

15 mins

Audience interaction 5 mins

10.35 am – 10.55 am Coffee & Visit Exhibits

PEARL BALL ROOM

11.00 am – 11.20 am Navin C Nanda Oration

The trouble with imaging

Chairpersons C.V. Vanjani (India), P.K. Deb (India)

Speaker Alan Fraser (UK) 20 mins.

11.25 am-11.45 am Bijoy K. Khandheria Presidential

Oration

Mitral Regurgitation: Impact of RT3-D echo and newer technologies in clinical

decision making

Chairpersons R.R. Kasliwal (India), B.K. Mahala (India)

Speaker R. Alagesan (India) 20 mins

11.50 am – 12.10 am Natesa G Pandian Oration

"Multimodality cardiac imaging:

What is best for whom?"

Chairpersons Sandeep Bansal (India), H.S. Rissam (India)

Speaker P Krishnam Raju (India) **20 mins**

12.15 pm – 1.15 pm Workshop on myocardial contrast

echocardiography

(J.B. Chemicals /Lantheus Medical Imaging)
L 23 v. Matrix, Philips Floatronics (I) Ltd

Equipment I-33 x- Matrix, Philips Electronics (I) Ltd.

Chairpersons Baren Chakraborty (Bangladesh),

Rajinder Singh (India), D K Gupta (India)

Technical & Logistic

Support

Medanta Medicity, Gurgaon



Mani Vannan (USA), Wilson Mathias Jr Moderators

(Brazil), Roxy Senior (UK)

Hands on Navin C Nanda (USA), Nitin Burkule

(India), Rakesh Gupta (India)

1.15 pm - 2.15 pm**Lunch & Visit Exhibits**

2.15 pm - 4.15 pm **Parallel Sessions In Four Halls**

2.15 pm - 4.15 pm Pearl Ballroom A

Challenging & Interesting Cases (International faculty) 7+2 mins.

Rajat Mohan (India), Subhash Saxena Chairpersons (India), Alpana Bhatnagar (India),

Gyanendra Sharma (USA), B.S. Bal (India),

Atul Gupta (India)

Echo free space misdiagnosed pericardial effusion.

T. Fikret Ilgenli (Turkey)

Left atrial thrombi and the role of novel anticoagulant drugs.

Omer Iqbal (USA)

A rare cause of mitral valve prosthesis dysfunction

Kylliki Karu (Estonia)

A case of end stage kidney disease with massive pericardial

effusion with tamponade treated medically.

Adoracian Nambayan-Abad (Phillipines)

Congenital absence of pericardium 5.

Alexander Olivares-Reyes (USA)

Echocardiographic characterization of cardiac masses

Hanumanth K. Reddy (USA)

Echocardiographic feature of a cardiac mass

Rajat Sanyal (USA)

Echo & combined PET/CT in diagnosis and management of

cardiac tumor : Case study Igor Riecansky (Slovac Republic)

New CTA guided endograft snorkelling procedure treatment of

5 aneurysms in one patient

Donald J. Voelker (USA)

10. An unusual case of cardiac tamponade

Hilda Peralta Rosado (Mexico)

Free wall rupture after acute myocardial infarction in an 88-

year old patient. One year follow-up

Nilda Espinola-Zavaleta (Mexico)



12. 3-D transesophageal echo for assessing atrial septal device embolization

Ming C Hsiung (Taiwan)

13. 3-D echocardiography in identifying mitral valve prolapse / segments

Gultekin Karakus (Turkey)

14. Assessment of right ventricular regional and global function in asymptomatic patients with repaired tetralogy of Fallot by ultrasound speckle tracking imaging

Ming Xing Xie (China), Yuman Li, Xiaofang Lu (China)

2.15 pm- 4.15 pm

Pearl Ballroom B

Symposium: Acute Coronary Syndrome

Moderator

Sandeep Bansal (India)

Speaker

Introduction of the symposium Sandeep Bansal (India)

3 mins

 Acute chest pain with non diagnostic ECG and negative troponin: How should I proceed?
 J.C. Mohan (India)

20 mins

- Minimizing bleeding yet increasing efficacy of drug treatment

 Newer antithrombotic & antiplatelet agents

 Ripen Gupta (India) 20 mins
- Acute chest pain with shock: how should we proceed?
 A.V. Anjaneyulu (India)

 20 mins
- How will I assess short and long term prognosis after AMI
 Niteen Deshpande (India)
 17 mins

Case Discussion

20 minutes

- Case 1: A case of NSTEMI, high risk (According to TIMI classification). Emphasising on early invasive therapy, justifying triple antiplatelet therapy and appropriate antithrombin.
 - Baren Chakraborty (Bangladesh)
- Case 2: Case of STEMI, presenting at 2 hours. Emphasing the time from onset of chest pain and feasibility of PCI vs thrombolytic and pharmaco invasive therapy)

 Rajneesh Kapoor (India)

Panel Discussion

20 mins.



MAPLE ROOM

Symposium: Systolic Heart failure

Moderator Rakesh Gupta (India)

Speaker

• Introduction to the symposium

Rakesh Gupta (India)

5 mins

Role of echo in establishing the etiology: ischemic or non ischemic

Sanjay Mittal (India)

17 mins.

• If ischemic what is the role of viability studies in management Roxy Senior (UK) 17 mins

• Update on the role of echo in prognosis

John Gorcsan III (USA)

17 mins

Management: Is echo useful or redundant in non ischemic failure?

Peter S Rahko (USA)

17 mins

 If unresponsive to standard medical treatment, then to CRT or not to CRT. Role & controversies in therapy

Vadim A. Kuznetsov (Russia)

17 mins

Two case presentation

Rakesh Gupta, G. Gnanavelu (India)

15 mins

Panel discussion

15 mins

ROYAL ROOM

Symposium: Stress Echocardiography

Moderator Nitin Burkule (India)

Speakers

• Introduction of the symposium

Nitin Burkule (India)

4 mins

Different methodologies to assess myocardial ischemia K.K. Kapur (India) 16 mins.

Echocardiographic signs of ischemia

Vivek Tandon (India)

16 mins.

• Stress echo beyond wall motion

Wilson Mathias Jr (Brazil)

16 mins



Prognostic implications of stress echocardiogram in patients with normal TMT

Nitin Burkule (India)

l6 min

 Pitfalls, pearls & factors affecting sensitivity & specificity of stress echocardiogram

Jaroslaw Kasprzak (Poland)

16 mine

 Current status of 3-D stress echocardiography Masood Ahmad (USA)

16 mins.

Panel discussion

20 mins.

PARALLEL SYMPOSIUM IN 4 HALLS

4.15 pm – 5.10 pm Pearl Ballroom -A

Symposium: Interesting aspects of atria

Chairpersons Shantanu Sengupta (India),

R.M. Chabbra (India), Jolly Bansal (India)

Speakers

Prognostic significance of the left atrial size & function
Zee Pin Ding (Singapore) 15 mins

 2-D speckle tracking echocardiography for assessment of left atrial myocardial deformation
 Artem Kalinin (Latvia)

Newer oral anticoagulants in relation to atrial fibrillation
Rajat Sanyal (USA) 15 mins

Discussion 10 mins

4.15 pm – 5.25 pm Pearl Ballroom - B

Symposium: Right Heart

Chairpersons K.K. Kapur (India), Anil Hans (India),

S.K. Chhabra (India)

Speakers

Tricuspid regurgitation: When & how to evaluate the severity
Kee-Sik Kim (South Korea) 15 min

• RV function / failure : Echocardiographic approach
Elsadig Kazzam (UAE) 15 min

 Right atrial masses vs normal variants: Insights from multimodality Imaging
 Madhavi Kadyala (USA)
 15 mins



The prognostic value of echocardiographic study of RV Ioannis Vlasseros (Greece) 15 mins

Discussion 10 mins

4.15 pm - 5.25 pm **Maple Room**

> **Symposium:** Cardiomyopathy: Case based presentation

Chairpersons Chandrasekaran Kolandaisamy (India), S.M. Garg (India), Hansa Govil (India)

Speakers

Diagnosis & differential diagnosis of restrictive **cardiomyopathy** P. Krishnam Raju (India)

15 mins

Diagnosis & differential diagnosis of hypertrophic cardiomyopathy

Jae-Kwan Song (South Korea) 15 mins

Diagnosis & differential diagnosis of dilated cardiomyopathy Sameer Shrivastava (India) 15 mins

Diagnosis & differential diagnosis of Tako - tsubo cardiomyopathy

C. Rajiv (India) 15 mins

4.15 pm - 5.25 pm **Royal Room**

Symposium: Prosthetic valve: Clinical challenges

Chairpersons Susan Laing (USA), Sundeep Mishra (India), Vinayak Aggarwal (India)

Speakers

Discussion

Common & unusual pitfalls in Doppler evaluation M Serdar Kucukoglu (Turkey) 15 mins

Dysfunctional aortic prosthesis: Is it pathological dysfunction or patient- prosthesis mismatch

A.K. Omar (India) 15 mins

Evaluation of mitral prosthesis with high gradients Satish Govind (India) 15 mins

Dilemma of giving thrombolytics

Manish Bansal (India) 15 mins

Discussion 10 mins

10 mins



5.45 pm - 7.00 pm **Pearl Ballroom**

Echo Jeopardy (Kaun Banega Echo Crorepati): A highly fun filled & educational program with a fierce Indo - American Competition

Moderators John Gorcsan III, Sunil Mankad (USA)

USA Team Natesa Pandian, Navin C Nanda,

Peter Rahko

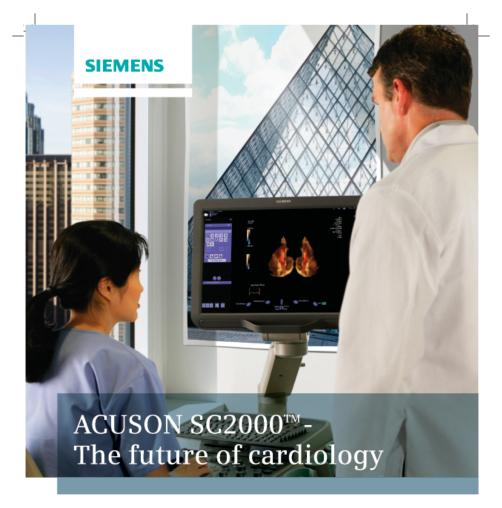
Jagdish Mohan, R. Alagesan, Nitin Burkule **India Team**

Pearl Ballroom

Unveiling Vivid E9. A breakthrough in cardiac imaging 7.30 pm -7.45 pm

(Wipro GE Health Care Pvt Ltd)

8.00 pm onwards Cultural Program & Gala Dinner



The instantaneous full-volume acquisition with ACUSON SC2000™

The ACUSON SC2000" system will transform cardiology care by delivering full-volume acquisition at 20 or more volumes per second. And it features our knowledge-based workflow software to streamline every aspect of your clinical work—from imaging to assessment to reporting. More accurate information in much less time and true volume imaging for every patient. That's the shape of the future.

For more information, please contact: Siemens Ltd., Healthcare Sector, 130, Pandurang Budhkar Marg, Worli, Mumbai - 400 018. Tel.: +91 22 2498 7000 Fax: +91 22 2498 7500 Email: hc_contact.india@siemens.com

www.siemens.com/healthcare



Sunday, 2nd October, 2011

7.45 am-8.45 am Pearl Ballroom-A

Special breakfast session

Discuss your difficult undiagnosed case

with experts

Moderator Sameer Shrivastava (India)

Experts Peter Rahko (USA), Navin C. Nanda

(USA), R. Alagesan (India), Vikas Kohli

(India)

PARALLEL SESSIONS IN 3 Halls

PEARL BALLROOM - A

8.45 am-9.25 am Interesting Doppler cases from the

archives of Tufts University

Chairpersons Manish Bansal (India), Mohan

Bhargava (India), S.K. Dwivedi

(India)

Presenter Natesa Pandian (USA)

9.30 am - 10.35 am **Symposium**

Special Echo Salsa Session

Chairpersons C.P. Roy (India), Rajeev Gupta (India),

Arun Gogna (India)

Speakers

• Circumflex related ACS: Role of resting echo

Maurizio Parato (Italy)

15 mins

Echocardiographic variables before and after PTMC

AAS Majumder (Bangladesh)

15 mins

 Left atrial function as a predictor for the presence of left atrial appendage thrombus in patients with rheumatic mitral stenosis

in normal sinus rhythm

Raul D Jara (Phillipines)

15 mins

• Cardiac source of embolism in young patients

Gyanendra Sharma (USA)

15 mins

Discussion

5 mins.



PEARL BALLROOM - B

8.45 am – 9.30 am Pot purri of pediatric echo cases

Chairpersons Ming Xing Xie (China), Reema Chugh

(USA), Harshwardhan (India), Mohit D

Gupta (India)

Presenters Vikas Kohli (India)

I.B. Vijayalakshmi (India)

9.30 am - 9.40 am Lecture

Fetal cardiac ultrasound diagnosis in

correlation with fetal autopsy

Speaker Saji Philip (India) 12 mins.

Discussion 3 mins.

9.45 am - 10.35 am Symposium

Clinical role of allied imaging techniques:

CT & MRI

Chairpersons Brig. D.N. Grover (India), G.D. Gupta

(India), R. B. Mittal (India)

Speakers

• Prognostic value of 64- slice coronary computed tomography
Fabiola Sozzi (Italy) 15 mins

• CT angiography for intermediate risk chest pain patients in

ER

Vibhuti Singh (USA) 15 mins

• Cardiac MRI: When do we need it?

Suman Singhal (India) 15 mins.

Discussion 5 mins

MAPLE ROOM

8.45 am – 10.05 am Special rapid fire case study session for &

by young cardiologists (5+2 mins)

Chairpersons P.K. Ghosh (India), Vinod Mittal (India),

P.D. Nigam (India), Vinod Nikhra (India), Sudhir Oswal (India), M.D. Gupta (India)

1. Purulent pericarditis with endocarditis of all the valves

Sachin Yalagudri, I.B. Vijayalakshmi

Sri Jayadeva Institute of Cardiovascular Sciences & Research,

Bangalore



- 2. Isolated non compaction of RV
 Arun Ranganathan, Madras Medical College, Chennai
- Ball valve thrombus left atrium Sundar Chidambaran, Madras Medical College, Chennai
- 4. Peripartum Cardiomyopathy: Unusual observations
 Amandeep Kaur Dhaliwal, Purshottam D Gupta, Lovleen C
 Bhatia, Sunita Gupta, Bimal K Agrawal, Jagdish, Maharishi
 Markandeshwar
 Institute of Medical Sciences & Research, Punjab
- Non compaction in the apex of both the ventricles and the septum
 I.B. Vijayalakshmi, Chitra Narsimhan.
 Sri Jayadeva Institute of Cardiovascular Sciences & Research, Bangalore
- 2 separate LV myxomas, one arising from the trabeculae and the other from the IVS causing moderate obstruction of LVOT Lathika K. Venugopal, Sudha Society Heart Hospital, Erode
- Atrial septal aneurysm with rheumatic mitral stenosis An echocardiographic evaluation
 Sanjay Mehrotra, Deep Chand Raja, Abhishek Singh.
 King Georges Medical University, Lucknow
- Annular and supra-annular mitral regurgitation presenting as acute dyspnoea
 Nagaraja Moorthy, Sanjay Gandhi Post Graduate Institue of Medical Sciences, Lucknow
- RSOV dissecting interventricular septum: Role of imaging in guiding the therapy Nagaraja Moorthy, SGPGIMS, Lucknow
- 10. Rare case, unusual age, successful outcome Makarand R Naik, Care Hospitals, Hyderabad
- 11. Right pulmonary artery to pulmonary vein fistula Abhijeet B. Shelke, Care Hospitals, Hyderabad

10.10 am - 10.30 am

Lecture

Current status of nuclear techniques in assessment of myocardial viability

Chairpersons Vanita Arora (India) Raman K. Sharma (India)

Speaker G.N. Mahapatra (India) 15 mins.

Discussion 5 mins

10.30am-10.50am Coffee & Visit Exhibits



11.00 am – 2.00 pm Pearl Ballroom

11.00 am – 11.40 am Workshop:

Clinical applications of 3-D transthoracic

echo in daily clinical practice (Siemens Ltd.)

Chairpersons Rahul Malhotra (India),

Hilda Peralta Rosado (Mexico)

Technical & Logistic Support Medanta Medicity, Gurgaon

Hands on Mani Vannan (USA)

11.45 am-12.45 pm The ultimate echo quiz:

Come and win prizes

Chairpersons Sanjeev Aggarwal (India), Susham Sharma

(India), B.B. Chanana (India)

Presenter R.J. Manjuran (India)

12.45 pm – 1.15 pm Young Investigators Award (7+3 mins.)

Chairpersons Rakesh Gupta (India), N.N. Khanna (India),

Amal Banerjee (India)

 Confirmation of tamponade physiology in cases of massive pleural effusion – An echocardiographic study Chidambaran Sundar, Sangareddi Venkatesan,

Ganesan Gnanavelu, P Arunachalam, V. Dhandapani, M.S. Ravi, Madras Medical College, Chennai

 To study the relationship of coronary calcium and stress myocardial perfusion image findings in patients undergoing evaluation for coronary artery disease

Nipun Mahajan, A Rajagopala Raju, P. Krishnam Raju, Johann Christopher Care Hospital, Hyderabad.

1.15 pm-2.00 pm Grand finale: (5+ 1 mins)

Special case based session

Chairpersons H.K. Chopra (India), Anil Dhall (India)

Parmod Aggarwal (India)

Is this?

• Pericardial effusion or fat pad

R. Alagesan (India)

Intimal flap or artefact

Natesa G Pandian (USA)

• LV thrombus or artefact

Rakesh Gupta (India)



Physiological leak or prosthetic valve dysfunction

M. Serdar Kucukoglu (Turkey)

Mild or severe mitral stenosis

J.C. Mohan (India)

A case of TR

S.K. Parashar (India)

Acute dyspnoea cardiac or non cardiac

R.J. Manjuran (India)

2.00 pm - 2.15 pm

Awarding Accreditation Certificates (Goa 2010), Prize distribution &

Summing of the Congress

Navin C Nanda

2.15 pm - 3.00 pmLunch

PEARL BALLROOM

Where did you go wrong in quiz: A quick revision R. J. Manjuran $3.00\;pm-3.30\;pm$



Friday, 30th September, 2011 Pre- Function Area

POSTER PRESENTATION

- Effect of counselling in hospitalized cardiovascular disease patients in rural India: A knowledge, attitude and practice test Gaurav Sharma, Swapnil Awasthi, Anuj Dixit, Shivam Gupta, Garima Sharma, National Jalma Institute of Leprosy (ICMR), Agra
- Predictors of adequate control of hypertension among out-patient chronic kidney disease patients (PREACH-CKD) in the Philippine General Hospital Angelo Dave Javier, Czarlota Acelajado- Valdenor, Maria Czarina Acelajado-Onoya, Section of Cardiology, Philippine General Hospital, Manila
- Echocardiographic assessment of morphology, blood flow patterns and associated anomalies of heart and great blood vessels in congenital bicuspid aortic valve in children Baso Cerovic, Jovan Juloski, Jelena Dojcinovic, Radovan Ivanisevic, Belgrade KBC, Serbia
- 4. Differences in left atrial longitudinal function in patients with aortic stenosis and in hypertensive patients with a severe degree of left ventricular hypertrophy: 2D speckle tracking study
 Artem Kalinin, Mikhail Alekhi n, Guntis Bahs, Aivars Lejnieks, Pavels Shipachov, Dr. Elena Zakharova, Eastern Clinical University Hospital, Cl, Presidential Medical Centr, Riga Stradins University
- 5. Assessment of the left ventricular myocardial function in patients with coronary artery disease by isometric hand grip exercise stress â& echocardiography.
 Vadim Kuznetsov, Elena Zakharova, Dmitriy Krinochkin, Artem Kalinin Tyumen Cardiology Center, Eastern Clinical University Hospital, Russia
- 6. The importance of exercise ECG in pre-diabetic patients without previous coronary artery disease Mirela Anghel, Elena Radu Sultanescu, Magdalena Visanescu, National Institute Of Aerospace Medicine, Bucharest, Romania
- Real-time 3-D echocardiography for selecting potential responders to cardiac resynchronization therapy.
 Vadim Kuznetsov , Nikolay Melnikov, Dmitriy Krinochkin. Tyumen Cardiology Center, Russia
- 8. Carotid intima media thickness: Marker of atherosclerotic risk factors in type 2 Diabetes
 Amandeep Kaur Dhaliwal, Purshottam D Gupta, Lovleen C Bhatia, Sunita Gupta, Bimal K Agrawal, Jagdish, Maharishi Markandeshwar Institute of Medical Sciences & Research, Punjab



9. Left ventricular function in diabetes mellitus type 2: an echocardiographic study

Parul Jain, Jagdish, Bimal K Agrawal, Parveen Gupta, Lovleen C Bhatia. Mullana Medical Institute of Health Sciences, Khanna. Punjab

10. Echocardiographic evaluation of prosthetic heart valves, Immediate and long term followup

Rajat Arora, Sameer Ambar, Ravikant Patil, Prabhu Halkati, Suresh Patted, S.T. Yavagal, KLES Heart Foundation , Belgaum, India

- Challenges of closing large Patent Ductus Arteriosus with PAH.
 I.B. Vijayalakshmi, Chitra Narasimhan. Sri Jayadeva Institute of Cardiovascular Sciences & Research, Bengaluru. India
- Effect of body weight on left ventricular diastolic function in Asians Dong-Soo Kim, Inje University Busan Paik Hospital, BUSAN, South Korea



FRIENDS OF THE CONGRESS

The organizers acknowledge the academic support and assistance received from many well wishers, organizations and the industry for their educational grant for this CME activity.

GOLD PARTNER

Sun Pharmaceuticals Industries Ltd.

SILVER PARTNERS

Biocon Limited Lantheus Medical Imaging / JB Chemicals & Pharmaceuticals Ltd (Manufacturers of Definity) Philips Electronics India Ltd. Siemens Ltd. Wipro GE Healthcare Pvt. Ltd.

BRONZE PARTNERS

Astra Zeneca Pharma India Ltd.
Cipla Ltd.
Eris Life Sciences
Esaote Asiapacific
Glenmark Pharmaceuticals Ltd.
J.P. Brothers Pvt. Ltd.
Merck Ltd.
Ozone Pharmaceuticals Ltd.
Torrent Pharmaceuticals Ltd.
Trivitron Health Care
USV Limited
Zydus Cadila Healthcare Ltd.

add BIO con

add SUN PHarma